

BIRMINGHAM Elevation E

Americana Series











• 2.5-3.5 Bathrooms

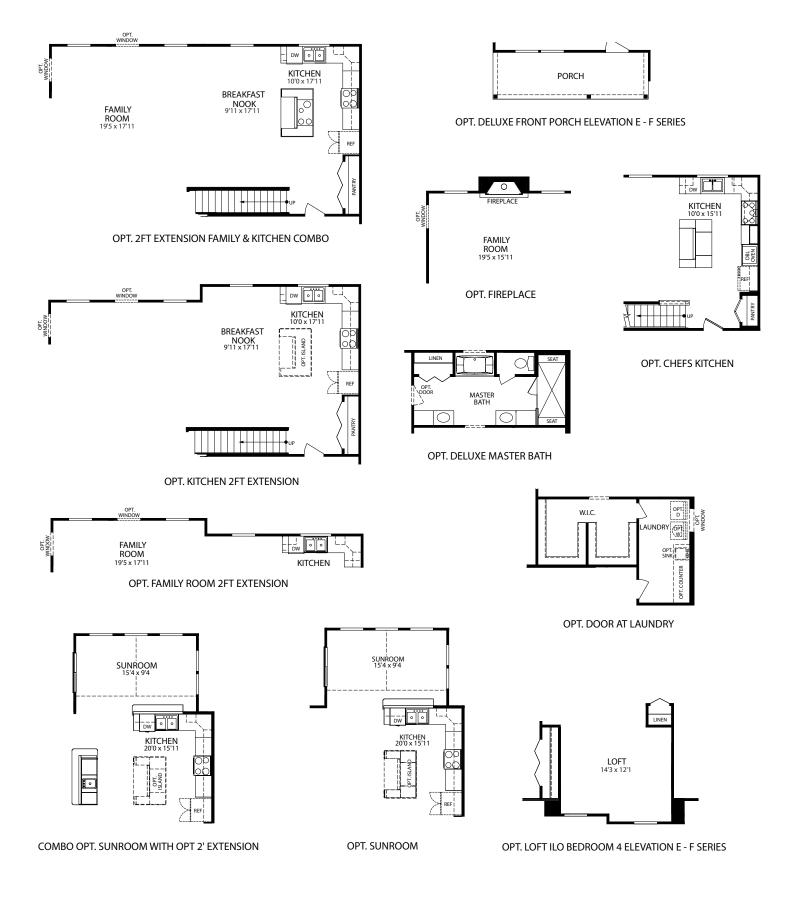
Visit marondahomes.com for more information. Ask your New Home Specialist for details about additional options to this floor plan to meet your unique lifestyle and needs. Floor plans and elevations are artist's renderings for Illustrative purposes and not part of a legal contract. Features, sizes, options, and details are approximate and will vary from the homes as built. Optional items shown are available at additional cost. Maronda Homes reserves the right to change and/or alter materials, specifications, features, dimensions and designs without prior notice or obligation. ©2025 Maronda Homes, Inc. All Rights Reserved. 02/25

Finished Sq. Ft.

BIRMINGHAM

Elevation E Americana Series

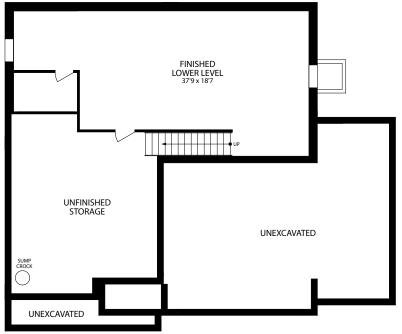




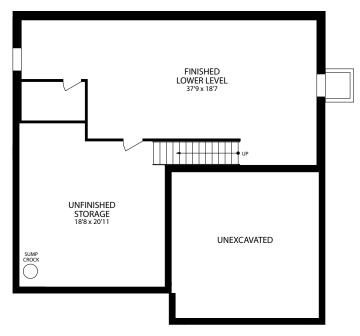


Visit marondahomes.com for more information. Ask your New Home Specialist for details about additional options to this floor plan to meet your unique lifestyle and needs. Floor plans and elevations are artist's renderings for Illustrative purposes and not part of a legal contract. Features, sizes, options, and details are approximate and will vary from the homes as built. Optional items shown are available at additional cost. Maronda Homes reserves the right to change and/or alter materials, specifications, features, dimensions and designs without prior notice or obligation. ©2025 Maronda Homes, Inc. All Rights Reserved. 02/25





FINISHED LOWER LEVEL ELEVATION E 3 CAR GARAGE HIGH SIDE



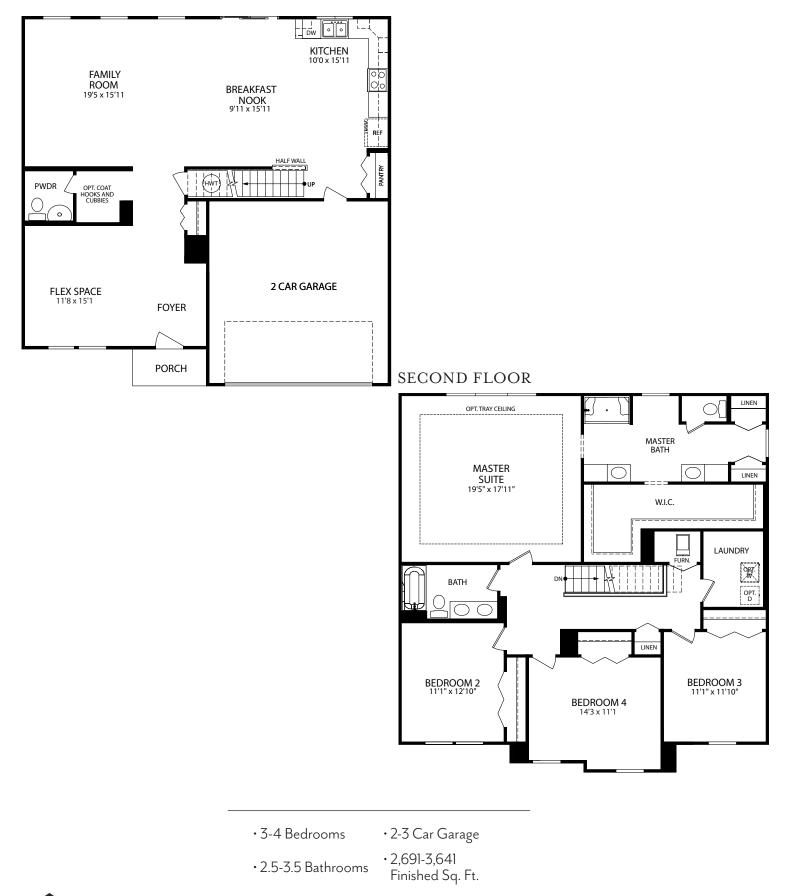
FINISHED LOWER LEVEL ELEVATION E HIGH SIDE



Visit marondahomes.com for more information. Ask your New Home Specialist for details about additional options to this floor plan to meet your unique lifestyle and needs. Floor plans and elevations are artist's renderings for Illustrative purposes and not part of a legal contract. Features, sizes, options, and details are approximate and will vary from the homes as built. Optional items shown are available at additional cost. Maronda Homes reserves the right to change and/or alter materials, specifications, features, dimensions and designs without prior notice or obligation. ©2025 Maronda Homes, Inc. All Rights Reserved. 02/25



BIRMINGHAM *Slab Elevation E Americana Series



BIRMINGHAM

*Slab Elevation E Americana Series

PWDR

OOKS ANE



OPT. WINDOV

FAMILY

ROOM

19'5 x 17'11

OPT. WINDOW





BATH

(

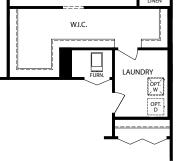
OPT. HALL BATH



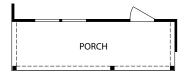




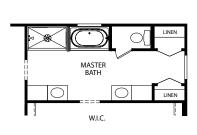




OPT. MASTER CLOSET AND LAUNDRY DOOR



OPT. DELUXE FRONT PORCH - ELEVATION E - S SERIES



OPT. SILVER/PLATINUM MASTER BATH



OPT. LOFT ILO BEDROOM 4 - ELEVATION E - S SERIES



00

KITCHEN

DW 00

KITCHEN 10'0 x 17'11

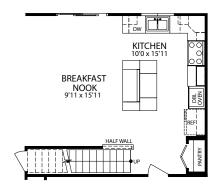
OPT. ISLAND

HALF WAL

i__

REF ſ

ELEw



OPT. CHEFS KITCHEN

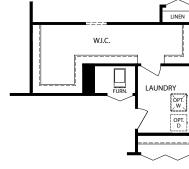


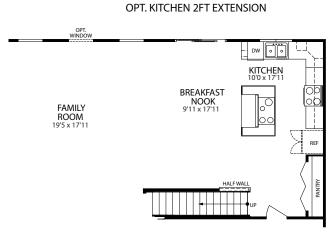
Visit marondahomes.com for more information. * Slab elevations are based on community offerings, availability will vary. Floor plans and elevations are artist's renderings for Illustrative purposes and not part of a legal contract. Features, sizes, options, and details are approximate and will vary from the homes as built. Optional items shown are available at additional cost. Maronda Homes reserves the right to change and/or alter materials, specifications, features, dimensions and designs without prior notice or obligation. ©2025 Maronda Homes, Inc. All Rights Reserved. 02/25





•





OPT. FAMILY ROOM 2FT EXTENSION

BREAKFAST NOOK 9'11 x 17'11

OPT. 2FT EXTENSION FAMILY & KITCHEN COMBO